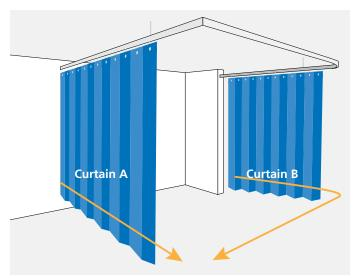
DISPOSABLE CURTAIN SELECTION GUIDE



Use this guide to help you choose the right Haines[®] Disposable Curtains

1 CURTAIN LENGTH

Measure lengths of curtains required

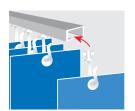


Curtain A: 4.5m length for short sections dividing cubicles Curtain B: 7.5m length for long sections i.e. curved track at front of cubicle (2.5m length also available for small cubicles, privacy curtains, across windows - fits sizes 0.5m to 1.8m width areas)

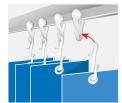
3 HOOKS

If using existing hooks, check they slide easily around the track. If replacement hooks are required, Haines[®] Roller Hooks are an easy sliding option.





Existing HooksRoller HooksWhen using existing curtain hooks,
hook the Disposable Curtain eyelet
onto your curtain hookFor curtains that are difficult to
slide along the track, use Haines®
Roller Hooks for easy sliding.

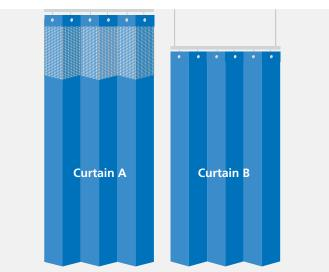


"S" Type Hooks

Used to connect Disposable Curtains to existing curtain hooks. Ideal for window applications.

2 CURTAIN DROP

Check the curtain drop required:



Curtain A: Track fixed to ceiling may require curtains with 50cm mesh top section to allow for sprinkler system. These curtains have a 2.3m drop.Curtain B: Track suspended from ceiling does not require curtains with mesh top section. These curtains have a 2.0m drop.

4 COLOUR

Choose your colour:

Summer Blue

Latte

Cream Ideal for hospital recovery areas



5 QUANTITY

Calculate the number of curtains and hooks required for your area/department/ward.

Width	Box Quantity	Packets of hooks required per box
2.5 metres	15	6
4.5 metres	8	5
7.5 metres	5	5



HAINES® MEDICAL AUSTRALIA - SPECIALISTS IN INFECTION CONTROL AND PATIENT HANDLING EQUIPMENT

26 Paringa Ave, Somerton Park South Australia 5044 PRICES CURRENT FROM 30TH JUNE 2016



E sales@hainesmedical.com.auW hainesmedical.com.au

Disposable Curtains